MEGA CONSTRUX

★ American Girl®



LET'S GET STARTED



IT'S TIME TO BUILD YOUR STORY

P.3



MEET LANIE

P4



START BUILDING

P.7



LANIE'S ACTIVITIES

P.48

IT'S TIME TO BUILD YOUR STORY

The journey begins when you open the box. Find everything you need to build your story, and get ready to start building!







Meet Lanie!



Girl of the Year® Lanie Holland loves making discoveries in the great outdoors—even in her own backyard. She's an energetic girl who dreams of being an explorer, or maybe even a wildlife biologist!

She discovers that adventures are all around us.

When Lanie and her family take a trip in their camper, the world becomes their backyard. Her home-away-fromhome has everything she needs for adventure.

Lanie is excited to settle in at the campsite today. First she packs a lunch for the day's exploration. She's going to take a hike and track some wildlife. Maybe she'll spot a bunny friend for her pet rabbit, Lulu!



At the end of the night Lanie toasts marshmallows and relaxes by the campfire. Crawling into bed, she looks out the window at the starry night sky. "The big question," she says, "is where should I go tomorrow?"





YOUR BUILDABLE FIGURE

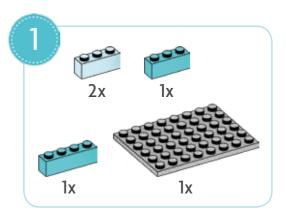


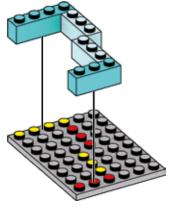
Collect them all, then mix and match pieces from each to customize them.
Use the different parts and accessories to change their look and style.
You can even create totally new characters that look like you and your friends!

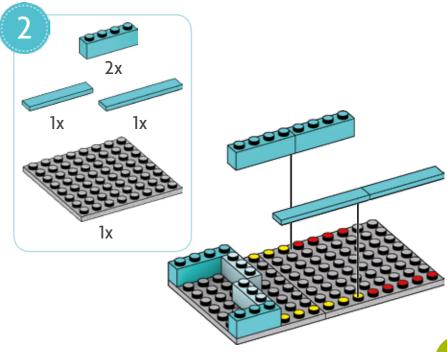




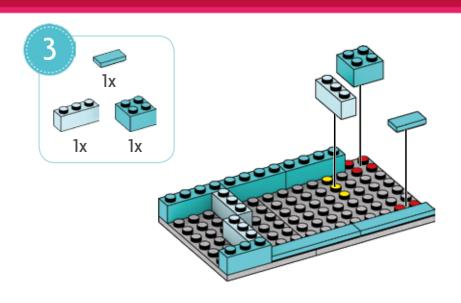
START BUILDING

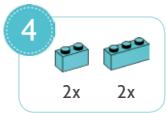


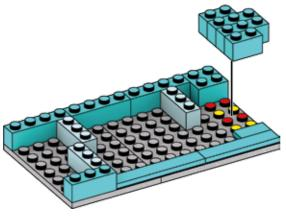




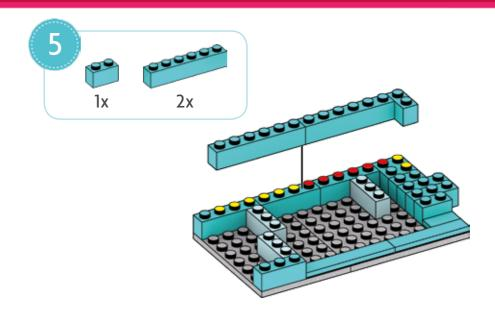


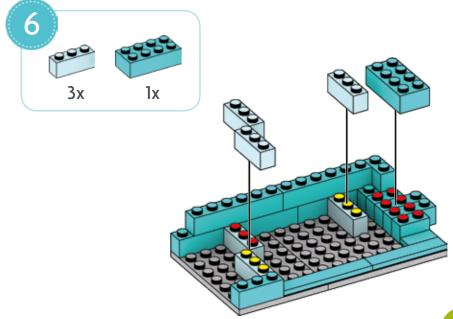




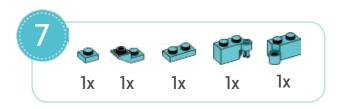


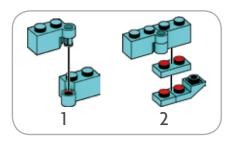


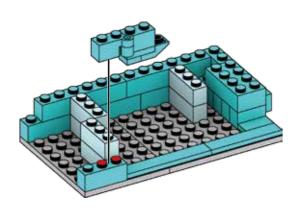




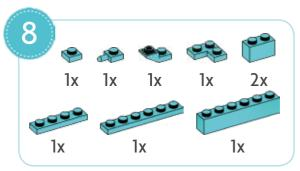


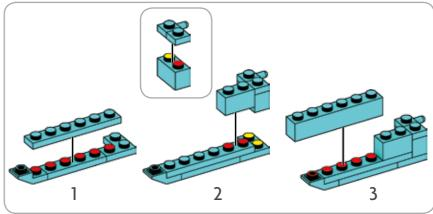


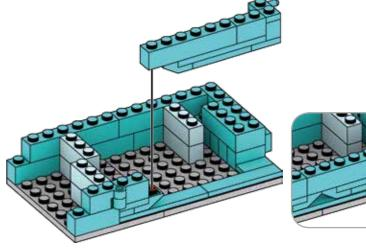


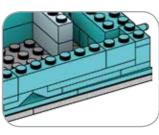




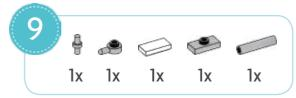


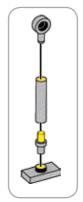


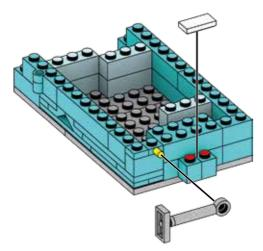






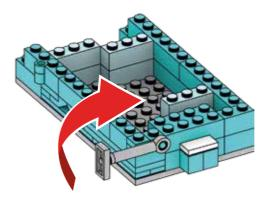


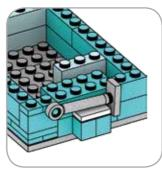












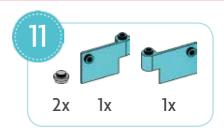


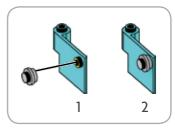


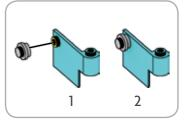
Did you know that the lever on Lanie's camper actually locks the door? It's easier to build the camper if you lock the door first. Try it!

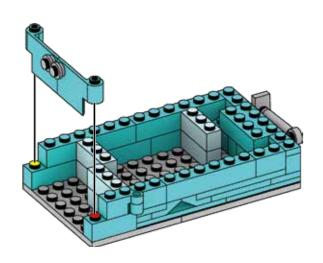




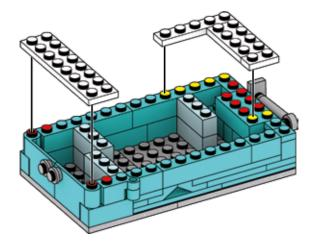


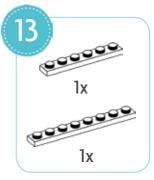


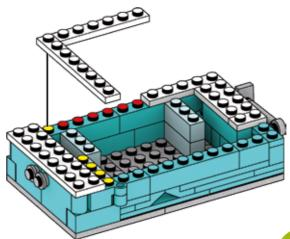






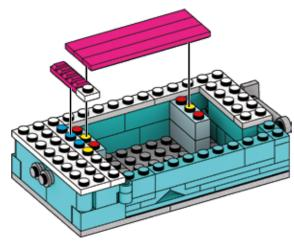


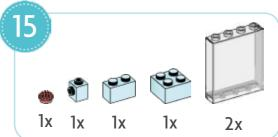


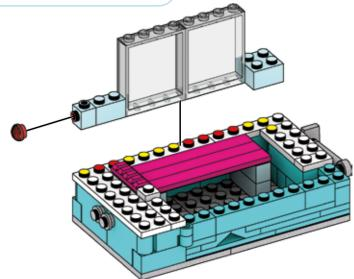




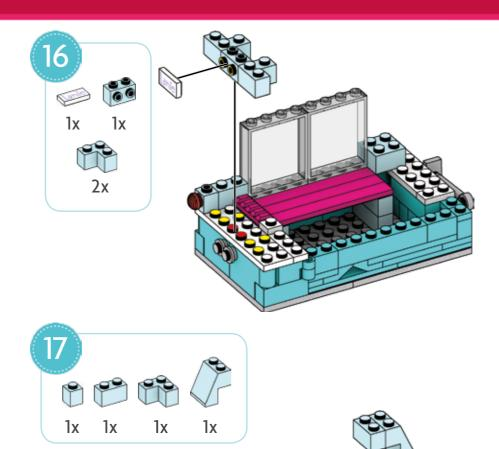




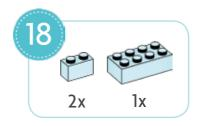


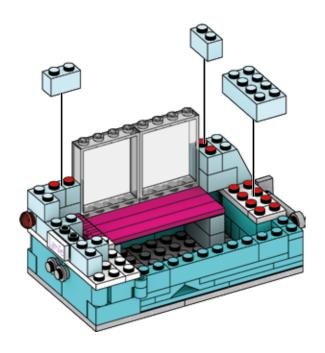




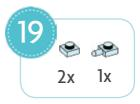


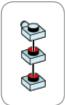


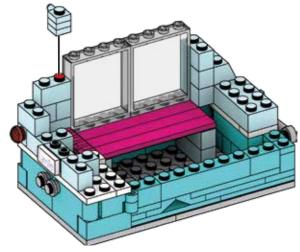





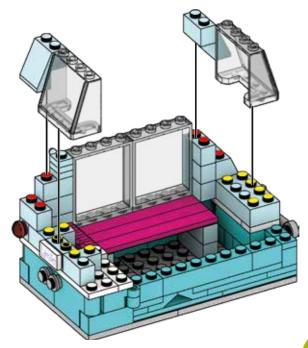




























2x

1x

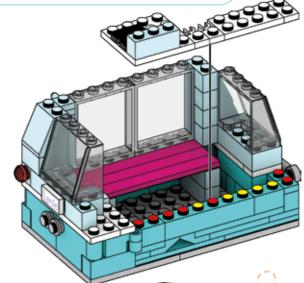
1x

1x

1x

1x









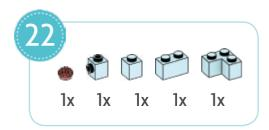
BUILDING TIP

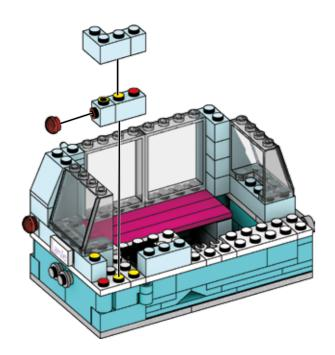
To get the stovetop in the correct position, hold the blue brick extra steady.

You can do it!

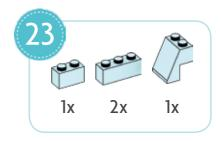


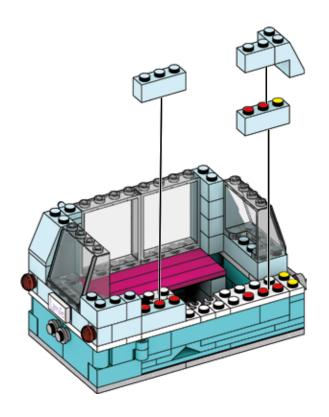




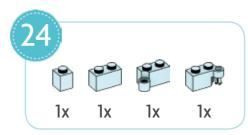


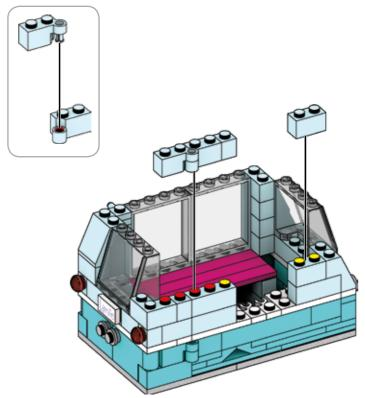






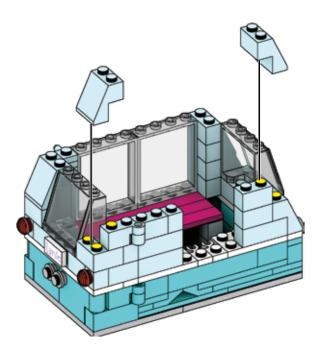




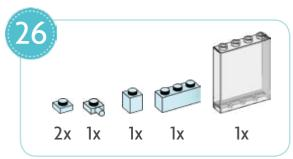


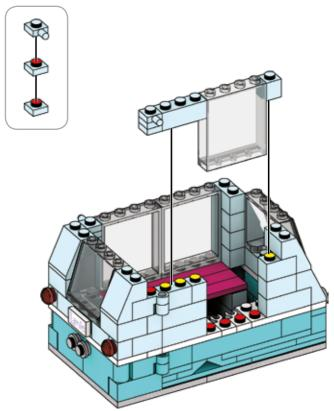




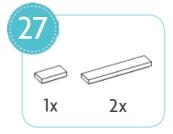


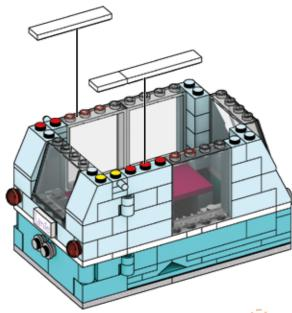














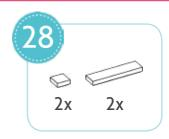


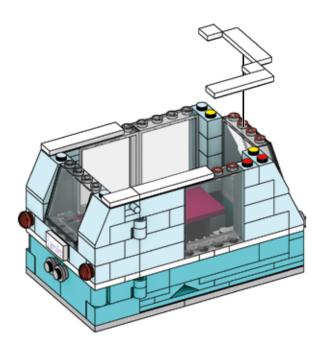
You'll use several different lengths of bricks to make Lanie's camper. To be sure you grab the right one when you're building, line up all the rectangular bricks on a table. Sort them by size.

There's no fooling you!

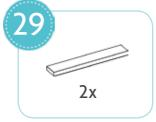


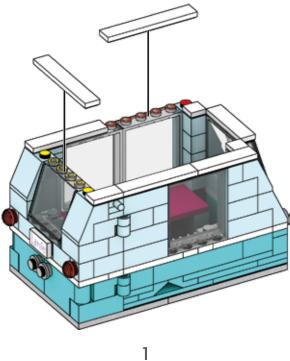


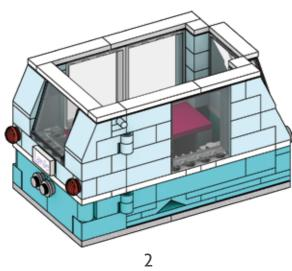








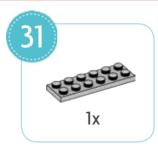


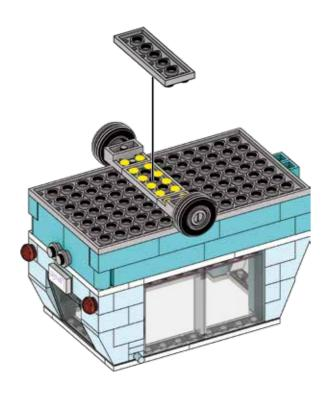




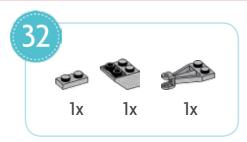




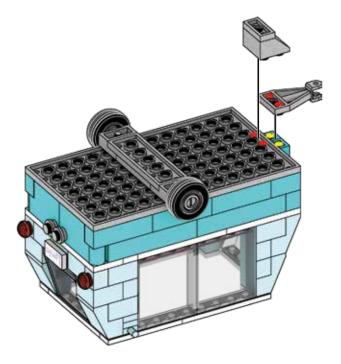




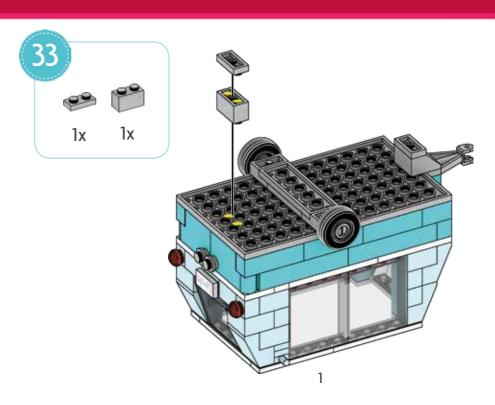


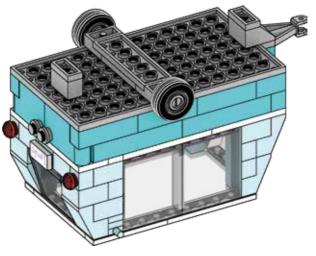




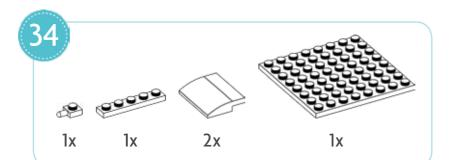


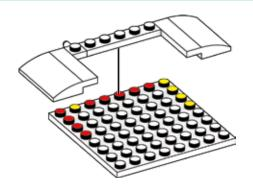


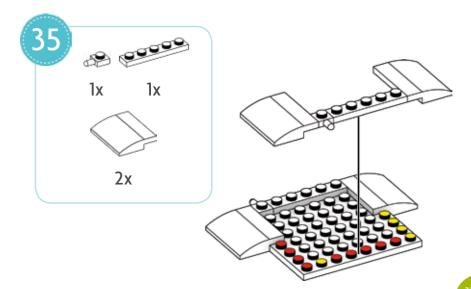




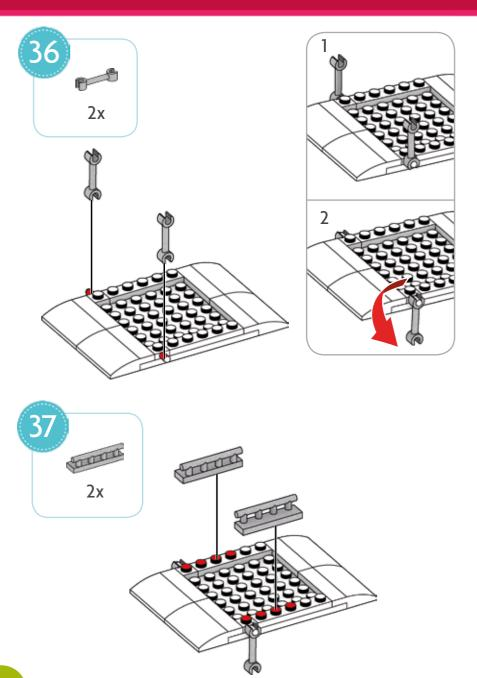




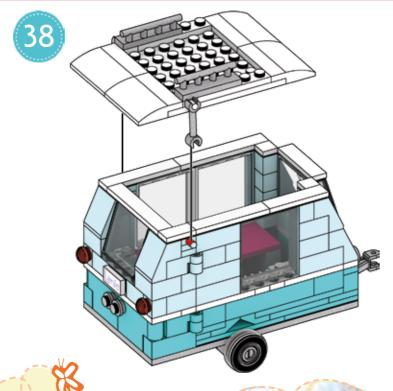












BUILDING TIP

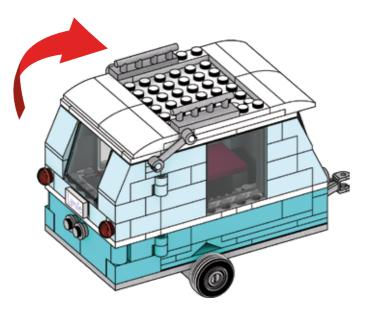
The roof on Lanie's camper can be raised so she can feel the breeze! To do this, make sure the C-clip pieces are attached to both the roof (white) and the walls (blue). Gently tilt open the roof until it rests on the back window.








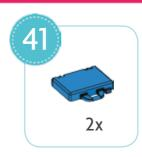


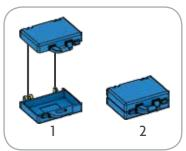


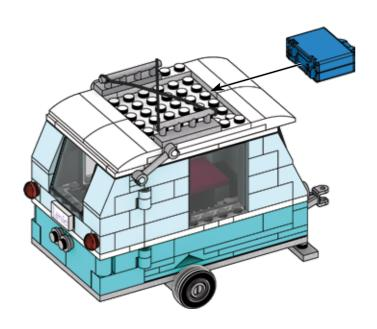






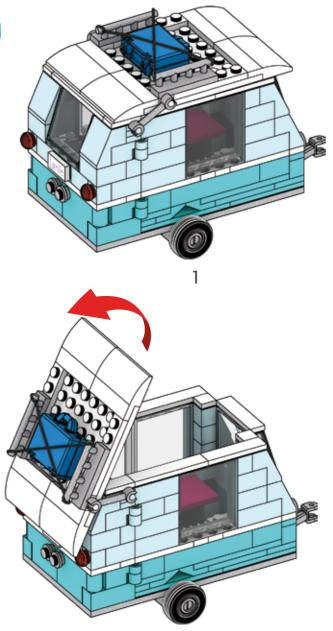




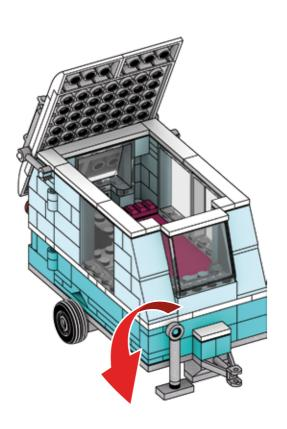






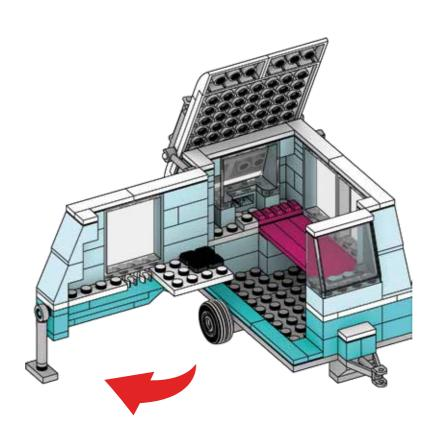






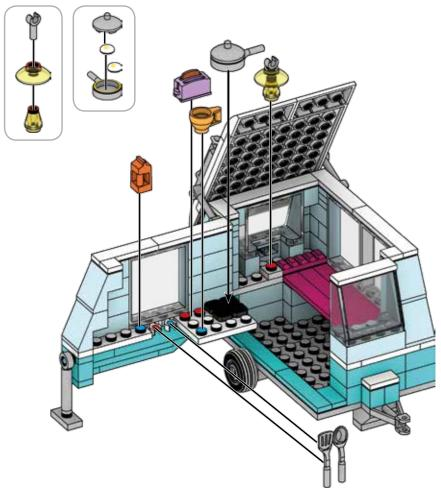




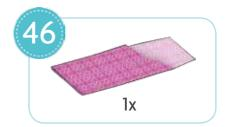









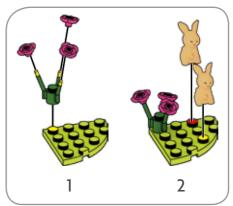


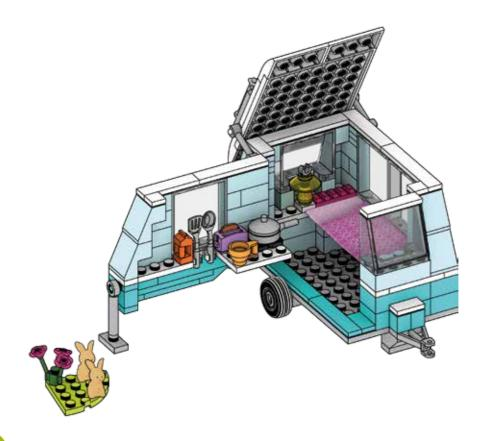

























LANIE'S ACTIVITIES



Adventure Quiz

Lanie loves to be outside whenever she can. Take this quiz to learn the best place for you to find adventure.

- 1. Would you rather sleep:
 - a. under the stars or
- b. in a warm log cabin?

- 2. Would you rather:
 - a. go apple-picking or
- b. bake apple pie?
- 3. Would you rather cook s'mores:
 - a. at a campfire or

- b. in the kitchen?
- 4. Would you rather look at animal tracks:
 - a. out in the woods or
- b. on a fossil in a museum?

If you answered mostly a's, you are in your element out in the fresh air. If you answered mostly b's, indoor adventure is more your style!



My Top 10

What do you love about the outdoors? Pick a theme and write a list of your favorites or finds. You could try "Top 10 Favorite Flowers," "Top 10 Treasures I Found Today" or "Top 10 Creatures in My Neighborhood."

 1.
 6.

 2.
 7.

 3.
 8.

 4.
 9.

 5.
 10.



Doodle It

Get creative by learning to draw this firefly. It's easy!

Try it here!

1. Draw three ovals to make the body.




2. Draw wings, a face, and antennae.



3. Add more wings and legs.

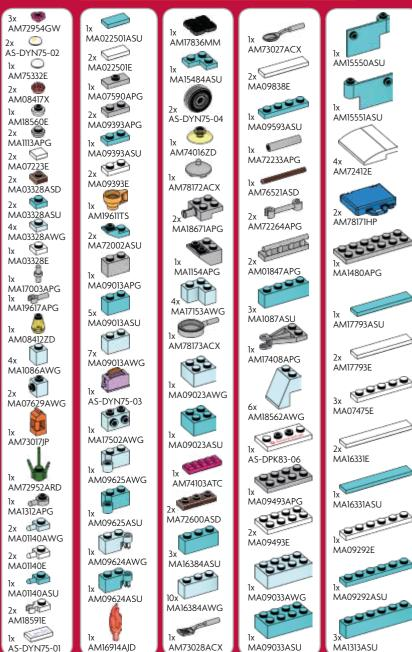


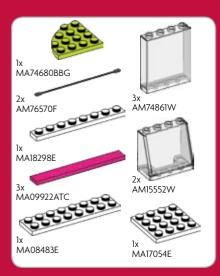


AS-DYN75-01

From the Makers of







PD714, 887

© 2016 American Girl. All rights reserved. All American Girl marks are owned by and used under license from American Girl.

Please read these instructions carefully before first use and keep them for future reference.

⚠ WARNING: CHOKING HAZARD. Small parts. Not for children under 3 years.





AX-DYN75-01

MA74678APG

MA18556APG



1x FIG-DYN75-C

FIG-DYN75-B





MEGA CONSTRUX

Build beyond"



Printed in Canada ©2016, MEGA Brands Inc. & ™ MEGA Brands Inc. CONSTRUX™ is owned by Mattel and used under license



play.megaconstrux.com





